

For Class II composite restorations



FLEXI-TRIX™



The Pre-contoured Sectional Matrix Band for Class II Composite Restorations

- Easy to contour no metal "memory"
 - Slightly pre-contoured •
 - Non-stick smooth surface
 - 50 mu thick, 3 sizes •
 - Easy to place, also subgingivally •
 - Does not collapse when placed •



Material: Non retentive smooth stainless steel

■ FLEXI-CLAMP™

The Hygienic user friendly Clamp System for Class II Composite Restorations

- Efficient matrix band fixation
- Stable when placed
- No risk of pop-off tooth injuries
- Hygienic, designed for single use

MORE THAN JUST A RING

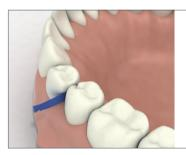


Material: Engineering polymer

HOW TO USE

FLEXI-TRIXTM & FLEXI-CLAMPTM

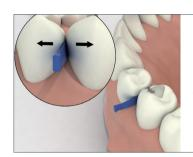
Controlled tooth separation is achieved by the use of a correctly fitting wedge and an appropriate force on the wedge.



Before starting the preparation, insert a wedge for interproximal tooth separation



The tooth separation will take place during the preparation



Push the wedge further for increased separation



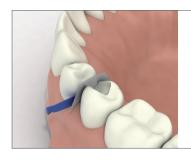
After the preparation, remove the wedge



Place the sectional matrix band

(Can be placed upside down)

E



Insert a wedge



7

Place the FLEXI-CLAMP



•

Contour the matrix band to approximal contact



TIP

During preparation, FLEXI-TRIX can be used to protect the adjacent tooth.



WARNING!

FLEXI-CLAMP™ is a disposable "single use clamp" made from a high strength engineering polymer material. High temperature or chemical cleaning/sterilization of the clamp can cause stress in the material, risking the clamp to crack.

The manufacturer cannot assume any liability for damages or bodily harm if the FLEXI-CLAMP $^{\text{TM}}$ is recycled for repeated use.



View product animation

